
24 Practical Ways to Save Money and Get Your Degree Faster



College, Quicker: 24 Practical Ways to Save Money and Get Your Degree Faster by Kate Stephens

★★★★ 4.7 out of 5

Language : English

File size : 1948 KB

Text-to-Speech : Enabled

Screen Reader : Supported

Enhanced typesetting : Enabled

Word Wise : Enabled

Print length : 317 pages



Pursuing a college degree is a commendable goal, but it can also be a significant financial investment. To make your educational journey more affordable and efficient, consider these 24 practical strategies:

1. Apply for Scholarships and Grants

Scholarships and grants are free money that does not need to be repaid. Explore government, university, and private organizations that offer financial assistance based on academic merit, financial need, or other criteria.



2. Negotiate Your Tuition

Contact the admissions or financial aid office to inquire about potential tuition discounts. Factors such as academic performance, financial hardship, or military service may qualify you for a reduced rate.

3. Attend a Community College

Community colleges offer lower tuition rates than four-year universities for the first two years of coursework. You can transfer to a university later to complete your degree.

4. Take Advantage of In-State Tuition

Establishing residency in the state of the university you plan to attend can significantly reduce your tuition expenses. Check local guidelines for eligibility requirements.

5. Live Off-Campus

On-campus housing can be expensive. Consider living off-campus in an apartment or shared housing, which typically offers more affordable rent and utilities.

6. Share Textbooks and Supplies

Free Download textbooks used or rent them from the university library.

Connect with classmates to share notes and borrow supplies to save costs.

7. Work Part-Time

Secure a part-time job on or off campus to offset your expenses. Consider work-study programs that provide income and flexible hours.

8. Sell Unused Items

Declutter your belongings and sell items you no longer need online or at consignment stores. Use the proceeds to cover educational expenses.

9. Utilize Free University Services

Take advantage of free services offered by your university, such as academic advising, tutoring, and health counseling, which can help you stay on track and avoid additional costs.

10. Budget and Track Expenses

Create a budget and track your expenses to identify areas where you can cut back on unnecessary spending. Use budgeting apps or spreadsheets to monitor your financial situation.

11. Cook Your Meals

Eating out can be expensive. Prepare meals at home to save money and maintain a healthy diet. Consider meal prepping to save time and reduce food waste.

12. Use Public Transportation

If possible, utilize public transportation instead of driving to campus. This can significantly reduce your transportation costs.

13. Take Summer Classes

Enrolling in summer classes can help you catch up on credits or get ahead in your program. It also allows you to complete your degree faster.

14. Graduate in Four Years

Plan your coursework carefully and stick to your academic schedule to graduate on time. This will minimize the cost of additional tuition, fees, and living expenses.

15. Avoid Late Fees

Pay your tuition and other fees on time to avoid costly late fees.

16. Seek Financial Aid Options

Explore various financial aid options, including federal and state grants, student loans, and work-study programs. Utilize the Free Application for Federal Student Aid (FAFSA) to determine your eligibility.

17. Explore Tuition Reimbursement

If you work for a company that offers tuition reimbursement, take advantage of this benefit to offset your educational costs.

18. Consider Online Learning

Online courses can offer flexibility and lower tuition rates compared to traditional in-person classes.

19. Utilize Peer Tutoring

Connect with classmates or seek peer tutoring services to supplement your studies and improve your academic performance. This can help you avoid the cost of hiring a private tutor.

20. Join a Study Group

Forming a study group with peers can enhance your understanding of course material and reduce the need for expensive tutoring services.

21. Manage Your Time Wisely

Effective time management skills can help you complete assignments efficiently, freeing up time for work or other activities that can generate income.

22. Prioritize Courses

Focus on completing essential courses first. This will allow you to make progress towards your degree without taking on unnecessary coursework.


23. Utilize Internships and Co-Ops

Internships and co-ops provide valuable work experience and may help you earn credits towards your degree. They can also lead to job opportunities that offset educational expenses.

24. Stay Informed

Stay up-to-date on financial aid policies, scholarship opportunities, and other resources that can help you save money and accelerate your degree completion.

By implementing these practical strategies, you can significantly reduce the financial burden of college and achieve your educational goals without sacrificing your financial well-being.



College, Quicker: 24 Practical Ways to Save Money and Get Your Degree Faster by Kate Stephens

★★★★★ 4.7 out of 5

Language : English

File size : 1948 KB

Text-to-Speech : Enabled


Screen Reader : Supported

Enhanced typesetting: Enabled

Word Wise : Enabled

Print length : 317 pages





Representations and Realities in New England Fisheries: 1866-1966

An Environmental, Social, and Economic History The fisheries of New England have a long and storied history,...



Unlock Your Mind with "Ever Wonder Why And Other Controversial Essays"

Prepare to Be Challenged and Inspired In a world where echo chambers and cancel culture run rampant, it's more important than ever to...